## Windows Internals

David Solomon (daves@solsem.com) David Solomon Expert Seminars www.solsem.com

Mark Russinovich (mark@sysinternals.com) Winternals www.winternals.com, www.sysinternals.com

### About the Speaker: David Solomon

- 1982-1992: VMS operating systems development at Digital
- 1992-present: Researching, writing, and teaching Windows operating system internals
- Frequent speaker at technical conferences 0 (Microsoft TechEd, IT Forum, PDCs, ...)
- Microsoft Most Valuable Professional (1993, 2005)
- Books
  - Windows Internals, 4<sup>th</sup> edition
     PDF version ships with Server 2003 Resource Kit Inside Windows 2000, 3<sup>rd</sup> edition

  - Inside Windows NT, 2nd edition
  - Windows NT for OpenVMS Professionals
  - Live Classes
    - 2-5 day classes ON Windows Internals, Advanced Troubleshooting
- Video Training
  - 12 hour interactive internals tutorial
  - Licensed by MS for internal use



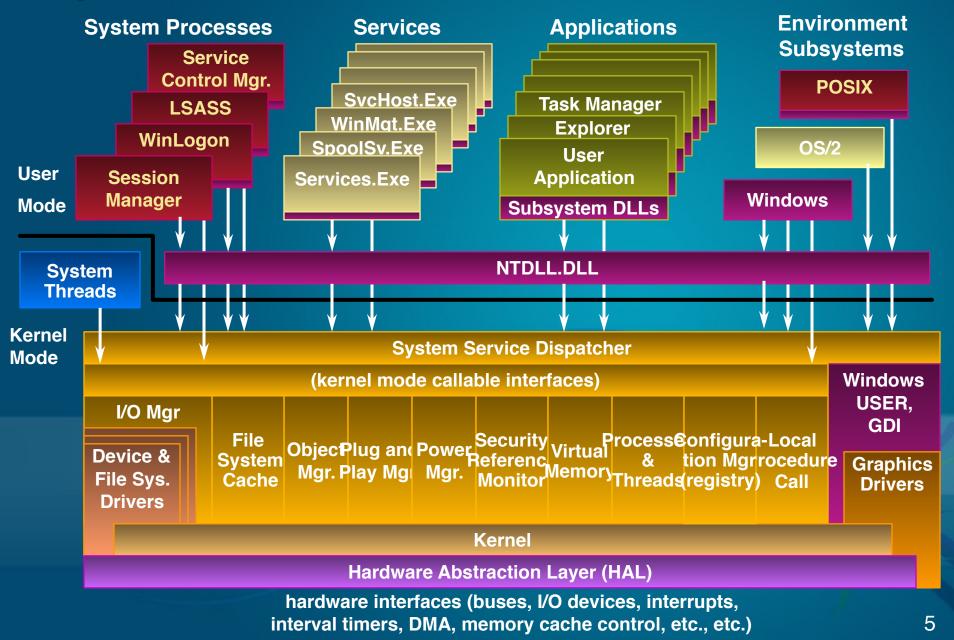
### About the Speaker: Mark Russinovich

- Co-author of Inside Windows 2000, 3<sup>rd</sup> Edition and Windows Internals, 4<sup>th</sup> edition with David Solomon
- Senior Contributing Editor to Windows IT Pro Magazine
  - Co-authors Windows Power Tools column
- Author of tools on <u>www.sysinternals.com</u>
- Microsoft Most Valuable Professional (MVP)
- Co-founder and chief software architect of Winternals Software (www.winternals.com)
- Ph.D. in Computer Engineering



# **Purpose of Tutorial**

- Give Windows developers a foundation understanding of the system's kernel architecture
   Design better for performance & scalability
  - Debug problems more effectively
  - Understand system performance issues
- We're covering a small, but important set of core topics:
  - The "plumbing in the boiler room"



# Tools Used To Dig In

Many tools available to dig into Windows OS internals without requiring source code
 Helps to see internals behavior "in action"
 Many of these tools are used in labs in the video and the book

Several sources of tools

- Support Tools (on Windows OS CD-ROM in \support\tools)
- Resource Kit Tools
- Sysinternals tools (www.sysinternals.com)
- Windows Debugging Tools

# Live Kernel Debugging

Useful for investigating internal system state not available from other tools
 Previously, required 2 computers (host and target)

Target would be halted while host debugger in use

XP & later supports live local kernel debugging
 Technically requires system to be booted / DEBUG to work correctly
 But, not all commands work

## LiveKD

LiveKd makes more commands work on a live system

- Works on NT4, Windows 2000, Windows XP, Server 2003, and Vista
- Was originally shipped on *Inside Windows 2000* book CD-ROM – now is free on Sysinternals
- Tricks standard Microsoft kernel debuggers into thinking they are looking at a crash dump
- Does not guarantee consistent view of system memory
  - Thus can loop or fail with access violation
  - Just quit and restart



- 1. System Architecture
- 2. Processes and Thread Internals
- **3.** Memory Management Internals
- 4. Security Internals

#### Process Execution Environment

- Kernel Architecture
- Interrupt Handling
- Object Manager
- System Threads
- Process-based code
- Summary


#### **Processes And Threads**

#### What is a process?

- Represents an instance of a running program
  - You create a process to run a program
  - Starting an application creates a process
- Process defined by
  - Address space
  - Resources (e.g., open handles)
  - Security profile (token)

#### System call

 Primary argument to CreateProcess is image file name (or command line)

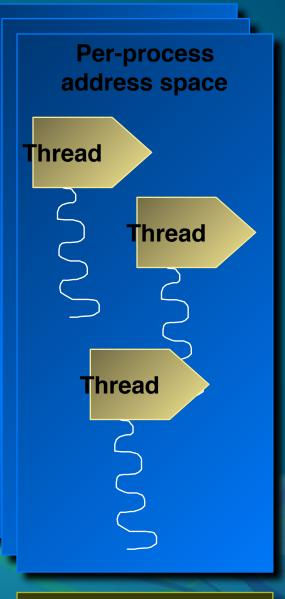


System-wide address space

#### **Processes And Threads**

#### What is a thread?

- An execution context within a process
- Unit of scheduling (threads run, processes don't run)
- All threads in a process share the same per-process address space
  - Services provided so that threads can synchronize access to shared resources (critical sections, mutexes, events, semaphores)
- All threads in the system are scheduled as peers to all others, without regard to their "parent" process
- System call:
  - Primary argument to CreateThread is a function entry point address
- Linux:
  - No threads per-se
  - Tasks can act like Windows threads by sharing handle table, PID and address space



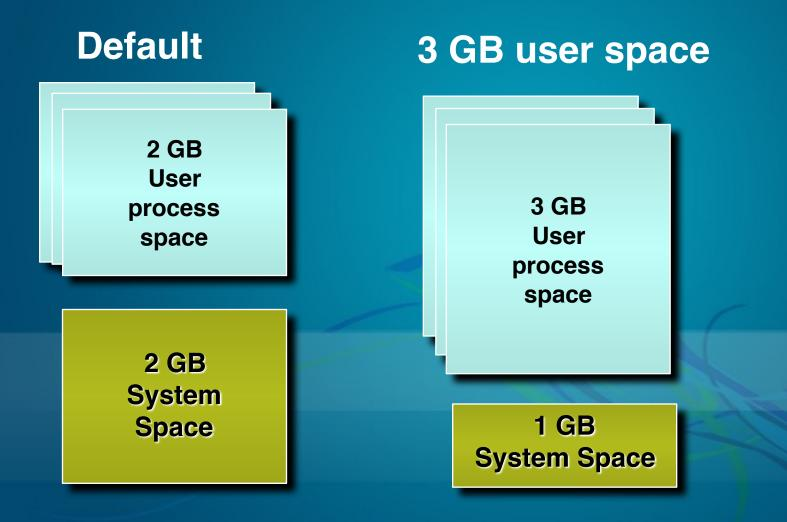
System-wide address space

## **Processes And Threads**

- Every process starts with one thread
  - First thread executes the program's "main" function
    - Can create other threads in the same process
    - Can create additional processes
- Why divide an application into multiple threads?
  - Perceived user responsiveness, parallel/background execution
    - Examples: Word background print can continue to edit during print
  - Take advantage of multiple processors
    - On an MP system with n CPUs, n threads can literally run at the same time
    - Question: Given a single threaded application, will adding a second processor make it run faster?
  - Does add complexity
    - Synchronization
    - Scalability well is a different question...
      - Number of multiple runnable threads versus number CPUs
      - Having too many runnable threads causes excess context switching

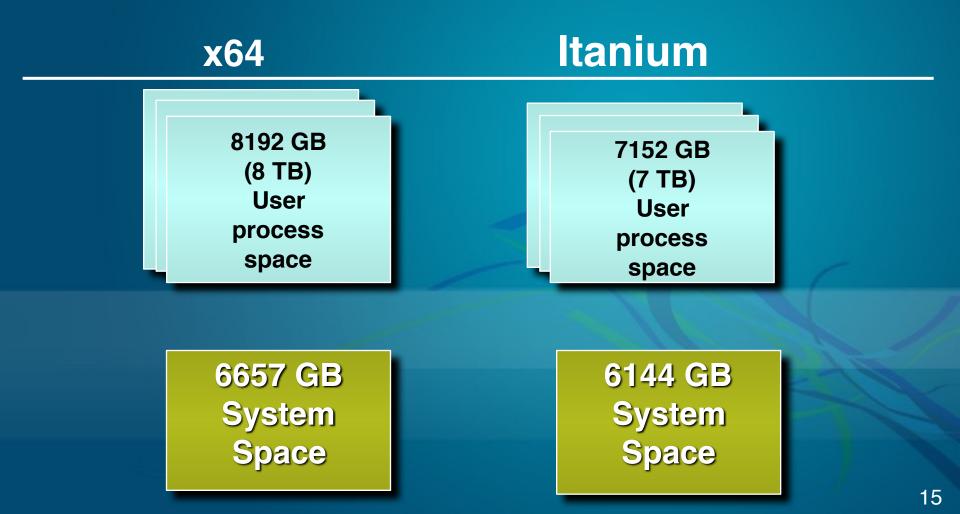
# 32-bit x86 Address Space





# 64-bit Address Spaces

- 64-bits = 17,179,869,184 GB
  - x64 today supports 48 bits virtual = 262,144 GB
  - IA-64 today support 50 bits virtual = 1,048,576 GB



## **Memory Protection Model**

No user process can touch another user process address space (without first opening a handle to the process, which means passing through NT security)

- Separate process page tables prevent this
- "Current" page table changed on context switch from a thread in 1 process to a thread in another process
- No user process can touch kernel memory
  - Page protection in process page tables prevent this
  - OS pages only accessible from "kernel mode"
    - x86: Ring 0, Itanium: Privilege Level 0
  - Threads change from user to kernel mode and back (via a secure interface) to execute kernel code
    - Does not affect scheduling (not a context switch)

### **Process Explorer (Sysinternals)**

"Super Task Manager"

Shows full image path, command line, environment variables, parent process, thread details, security access token, open handles, loaded DLLs & mapped files

Ele <u>V</u> ew	Brocess Handle Qotions Search	Help					
	9 51 12° 🛪 🛤						
Proces	s	PID	CPU	Description	Owner	Session	Ha
Syste	m Idle Process	0	0		<access denied=""></access>	0	0
Sys		4	0		NT AUTHORITY	0	455
<b></b>	mss.exe	396	0	Windows NT Session Manager	NT AUTHORITY	0	21
	csrss.exe	452	0	Client Server Runtime Process	NT AUTHORITY	0	510
	winlogon.exe	476	0	Windows NT Logon Application	<b>NT AUTHORITY</b>	0	568
	explorer.exe	312	0	Windows Explorer	DSOLOMONIds	0	679
	OUTLOOK EXE	1312	0	Microsoft Outlook	DSOLOMONIds	0	435
	ard.exe	1980	0	Windows Command Processor	DSOLOMONIds	0	48
	🗊 hh.exe	1316	0	Microsoft® HTML Help Executable	DSOLOMONIds	0	180
	exe.qxeoonq	2932	0	Sysinternals Process Explorer	DSOLOMONIds	0	57
<				1			>
Handle	Туре /	Ac	Cess	Name			
0x634	Desktop	0x0	00F01FF	\Detault			
0xAC	Desktop	0x0	00F01FF	\Winlogon			
0xB4	Desktop	0x0	00F01FF	\Disconnect			
0xB8	Desktop	0x0	00F01FF	\Default			
0x14	Directory	0x0	00F000F	Windows			
0x28	Directory	0x0	002000F	\BaseNamedObjects			
0x8	Directory	0x0	0000003	\KnownDlls			
0x188	Event	0x0	0100000	<pre>\BaseNamedObjects\WinSta0_</pre>	DesktopSwitch		
0x1A0	Event	0x0	01F0003	\BaseNamedObjects\ThemesSt	artEvent		
0x1B0	Event	0x0	01F0003	\BaseNamedObjects\WFP_IDL	E_TRIGGER		

winlogon.exe pid: 476

Refresh Rate: Paused

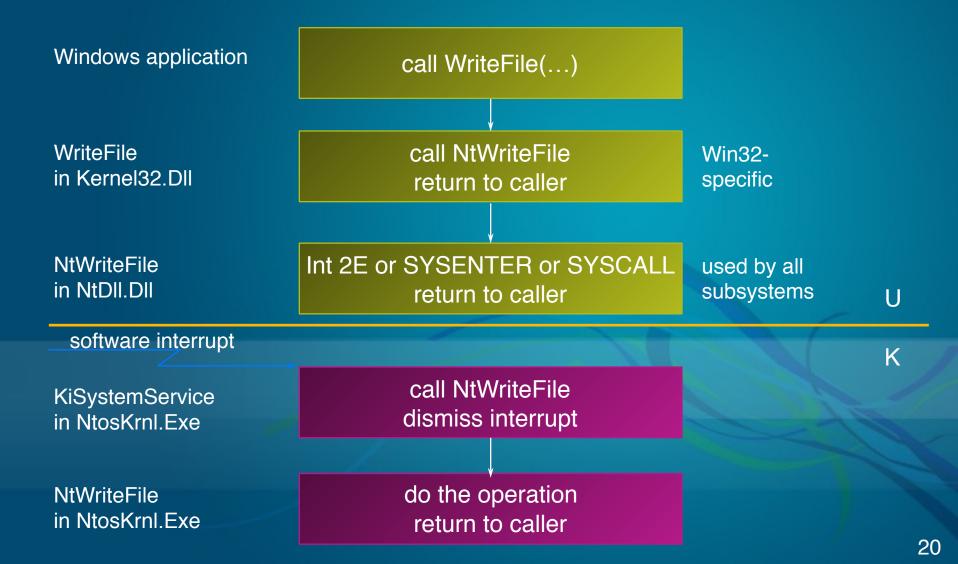
#### Process Execution Environment

- Kernel Architecture
- Interrupt Handling
- Object Manager
- System Threads
- Process-based code
- Summary

## Windows Kernel Evolution

Basic kernel architecture has remained stable while system has evolved Windows 2000: major changes in I/O subsystem (plug & play, power management, WDM), but rest similar to NT4 Windows XP & Server 2003: modest upgrades as compared to the changes from NT4 to Windows 2000 Internal version numbers confirm this: Windows 2000 was 5.0 Windows XP is 5.1 Windows Server 2003 is 5.2 Windows Vista is 6.0

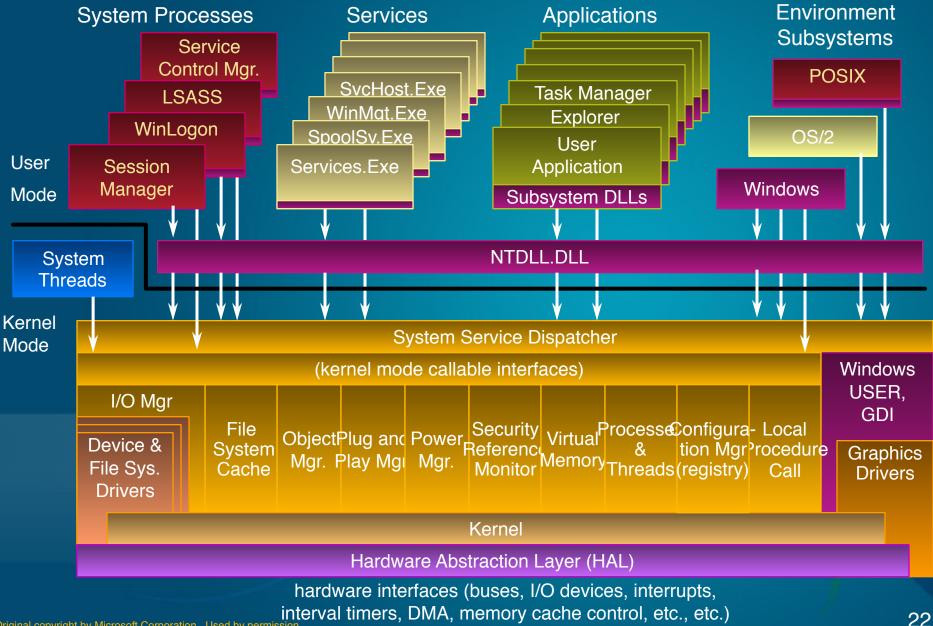
#### Example Invoking a Win32 Kernel API



## NTOSKRNL.EXE

Core operating system image Contains Executive and Kernel Four retail variations: NTOSKRNL.EXE Uniprocessor NTKRNLMP.EXE **Multiprocessor** 32-bit Windows PAE versions (for DEP & >4GB RAM): NTKRNLPA.EXE Uniprocessor w/extended addressing support NTKRPAMP.EXE Multiprocessor w/extended addressing support Vista: no uniprocessor kernel

21



Original copyright by Microsoft Corporation. Used by permission

### Executive

- Upper layer of the operating system
- Provides "generic operating system" functions ("services")
  - Process Manager
  - Object Manager
  - Cache Manager
  - LPC (local procedure call) Facility
  - Configuration Manager
  - Memory Manager
  - Security Reference Monitor
  - I/O Manager
  - Power Manager
  - Plug-and-Play Manager
- Almost completely portable C code
- Runs in kernel ("privileged", ring 0) mode
- Most interfaces to executive services not documented

## Kernel

Lower layers of the operating system

- Implements processor-dependent functions (x86 versus Itanium, etc.)
- Also implements many processor-independent functions that are closely associated with processor-dependent functions

#### Main services

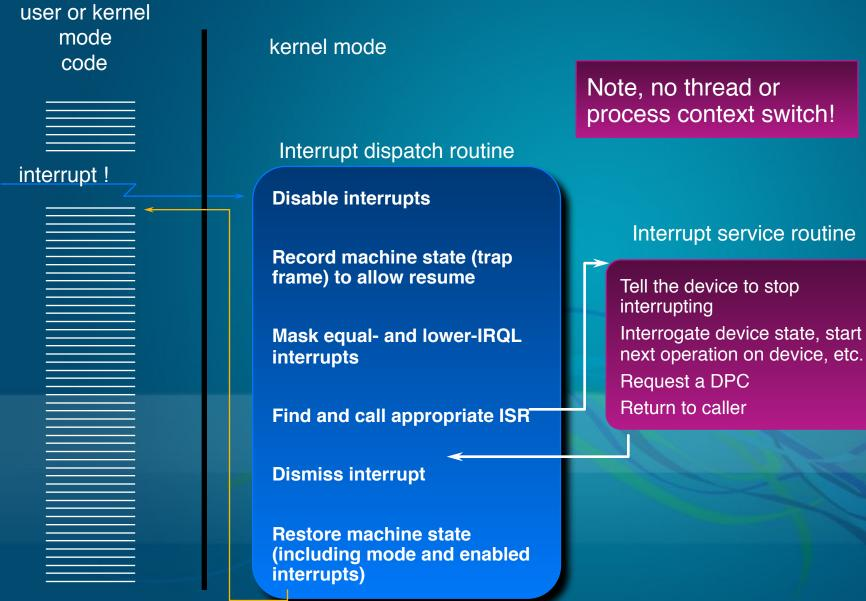
- Thread waiting, scheduling, and context switching
- Exception and interrupt dispatching
- Operating system synchronization primitives (different for MP versus UP)
- A few of these are exposed to user mode
- Not a classic "microkernel"
  - shares address space with rest of kernel-mode components

#### HAL – Hardware Abstraction Layer

- Responsible for a small part of "hardware abstraction"
  - Components on the motherboard not handled by drivers
    - System timers, Cache coherency, and flushing
    - SMP support, Hardware interrupt priorities
- Subroutine library for the kernel and device drivers
   Isolates OS & drivers from platform-specific details
   Presents uniform model of I/O hardware interface to drivers
- Reduced role in Windows 2000
   Bus support moved to bus drivers
   Majority of HALs are vendor-independent

- Process Execution Environment
- Kernel Architecture
- Interrupt Handling
- Object Manager
- System Threads
- Process-based code
- Summary

# Interrupt Dispatching



- Process Execution Environment
- Kernel Architecture
- Interrupt Handling
- Object Manager
- System Threads
- Process-based code
- Summary

# Handles And Security

Process handle table
 Is unique for each process
 But is in system address space, hence cannot be

- modified from user mode
- Hence, is trusted
- Security checks are made when handle table entry is created
  - i.e. at CreateXxx time
  - Handle table entry indicates the "validated" access rights to the object
    - Read, Write, Delete, Terminate, etc.
  - No need to revalidate on each request

### Examining Open Handles: Sysinternals Tools

Process Explorer

View, Lower Pane View, Handles

Right-click column header, select column "Handle Value"

🏂 Process Explor	er - Sysinternals:	www.sy	sinternals.con	n (WIN-JWBPPZ	SXEFV\Adm	inistrator]		
File Options View	v Process Find H	Handle L	Jsers Help					
) 🛃 💽 🚍	9 🗖 🖻 🚰	XM						
Process		CPU	Private Bytes	Working Set	PID Descr	iption	Company Name	
😑 🌉 explorer exe		< 0.01	23,312 K	25,424 K	2396 Windo	ws Explorer	Microsoft Corporation	
usched.ex	œ		3,252 K	6,068 K	492 Java(T	M) Update Scheduler	Oracle Corporation	
😥 (TunesHel	per exe	< 0.01	4,320 K	6,120 K	2276 iTunes	Helper	Apple Inc.	
vmtoolad x	508	< 0.01	6,888 K	11,628 K	2284 VMwar	re Tools Core Service	VMware, Inc.	
Impage 10 mm (32) 06	4.exe		1,264 K	3,332 K	2516			
Type -	Name					Handle		
ALPC Port	\RPC Control\OLEA	68980062	87D4BA968EC	10BA1ABB		0x154		
Desktop	\Default					0x30		
Directory	\KnownDlls					0x4		
Directory	\Sessions\1\BaseNa	amedObje	cts			0x80		
Event	\Sessions\1\BaseNa	amedObje	cts\HPlugEject8	vent		0x46C		
Event		cts\DINPUTWI			0x490			
		amedObjects\ShellDesktopSwitchEvent				0x4D4		
		s\ShutdownMSIDLLv262149.393303698				0x530		
Event	\BaseNamedObjects					0x55C		
Event	\Sessions\1\BaseNa			vent		0x500		
Event	\RaseNamedObjects					0:504		
CPU Usage: 1.52%	Commit Charge: 1	8.32% /	Yoccasca: 51	Hysical Usage: 38	1.89%			

# **Viewing Open Handles**

#### Handle View

By default, shows named objects

Click on Options->Show Unnamed Objects

#### Uses:

Solve file locked errors

Can search to determine what process is holding a file or directory open

Can even close an open files (be careful!)

- Understand resources used by an application
- Detect handle leaks using refresh difference highlighting
- View the state of synchronization objects (mutexes, semaphores, events)

- Process Execution Environment
- Kernel Architecture
- Interrupt Handling
- Object Manager
- System Threads
- Process-based code
- Summary

# **System Threads**

Functions in OS and some drivers that need to run as real threads

- E.g., need to run concurrently with other system activity, wait on timers, perform background "housekeeping" work
- Always run in kernel mode
- Not non-preemptible (unless they raise IRQL to 2 or above)
- For details, see DDK documentation on PsCreateSystemThread

#### What process do they appear in?

- "System" process (Windows NT 4.0: PID 2, Windows 2000: PID 8, Windows XP: PID 4)
- In Windows 2000 and later, windowing system threads (from Win32k.sys) appear in "csrss.exe" (Windows subsystem process)

# **Examples Of System Threads**

#### Memory Manager

- Modified Page Writer for mapped files
- Modified Page Writer for paging files
- Balance Set Manager
- Swapper (kernel stack, working sets)
- Zero page thread (thread 0, priority 0)
- Security Reference Monitor
  - Command Server Thread
- Network
  - Redirector and Server Worker Threads
- Threads created by drivers for their exclusive use
  - Examples: Floppy driver, parallel port driver
- Pool of Executive Worker Threads
  - Used by drivers, file systems, ...
  - Accessed via ExQueueWorkItem

# Identifying System Threads

If System threads are consuming CPU time, need to find out what code is running, since it could be any one of a variety of components
 Pieces of OS (Ntoskrnl.exe)

- File server worker threads (Srv.sys)
- Other drivers

To really understand what's going on, must find which driver a thread "belongs to"

# **Identifiying System Threads**

Process Explorer:
 Double click on System process

- Go to Threads tab and sort by CPU
  - To view call stack, must use kernel debugger

 Note: several threads run between clock ticks (or at high IRQL) and thus don't appear to run
 Watch context switch count

TID C T	Start Address		^
}	ntoskml.exelPha		
16	ntoskrnl.exe!Exp\		
20	ntoskrnl.exe!Exp		
24	ntoskrnl.exe!Exp\		
28	ntoskrnl.exe!Exp		
-	ntoskrnl.exe!Exp\		
	ntoskrnl.exe!Exp		
10	ntoskrnl.exelExp\	WorkerThread	×
10		WorkerThread	~
	ntoskrnl.exelExp\	WorkerThread	0
IO IA Start Time:	ntoskrnl.exelExp	WorkerThread	0
ID Id Start Time: State:	ntoskrnl.exelExp\ ntoskrnl.avalEvp\ n/a	Base Priority: Dynamic Priority:	0
86 10 Start Time: State: Kernel Time: User Time:	ntoskrni.exelExp\ ntoskrni.exelExp\ n/a WaitWiFreePage	WorkerThread WorkerThread Base Priority:	0

## System Architecture

- Process Execution Environment
- Kernel Architecture
- Interrupt Handling
- Object Manager
- System Threads
- Process-based code
- Summary

#### **Process-Based Code**

OS components that run in separate executables (.exes), in their own processes
 Started by system
 Not tied to a user logon

Three types

Environment subsystems (already described)

- System startup processes
  - Note: "system startup processes" is not an official Microsoft defined name

Windows Services

Let's examine the system process "tree"
Use Tlist /T or Process Explorer

#### Process-Based NT Code System Startup Processes

#### First two processes aren't real processes

- Not running a user mode .EXE
- No user-mode address space
- Different utilities report them with different names
- Data structures for these processes (and their initial threads) are "pre-created" in NtosKrnl.Exe and loaded along with the code

(Idle)	Process id 0
	Part of the loaded system image
	Home for idle thread(s) (not a real process nor real threads)
	Called "System Process" in many displays
(System)	Process id 2 (8 in Windows 2000; 4 in XP)
	Part of the loaded system image
	Home for kernel-defined threads (not a real process)
	Thread 0 (routine name Phase1Initialization) launches the first
	"real" process, running smss.exe and then becomes the zero page thread

#### Process-Based NT Code System Startup Processes

	smss.exe Sessi	on Manager
(		The first "created" process
		Takes parameters from \HKEY_LOCAL_MACHINE\System
$\setminus$		\CurrentControlSet
		\Control\Session Manager
$\backslash \backslash$		Launches required subsystems (csrss) and then winlogon
	csrss.exe Winde	ows subsystem
	winlogon.exe	Logon process: Launches services.exe & Isass.exe; presents first
		login prompt
		When someone logs in, launches apps in \Software\Microsoft
$\langle$		\Windows NT\WinLogon\Userinit
	services.exe	Service Controller; also, home for many NT-supplied services
		Starts processes for services not part of services.exe (driven by
$\backslash$		\Registry\Machine\System\CurrentControlSet\Services)
	Isass.exe Local	Security Authentication Server
	userinit.exe	Started after logon; starts Explorer.exe (see \Software\Microsoft
		\Windows NT\CurrentVersion\WinLogon\Shell) and exits (hence
		Explorer appears to be an orphan)
	explorer.exe	and its children are the creators of all interactive apps
		and no officiation are the oreators of an interactive apps

## Logon Process

Winlogon sends username/password to Lsass

- Either on local system for local logon, or to Netlogon service on a domain
- Windows XP enhancement: Winlogon doesn't wait for Workstation service to start if

  - Account doesn't depend on a roaming profile
     Domain policy that affects logon hasn't changed since last logon
  - Controller for a network logon
- Creates a process to run HKLM\Software\Microsoft\Windows NT \CurrentVersion\WinLogon\Userinit
  - By default: Userinit.exe
  - Runs logon script, restores drive-letter mappings, starts shell
- Userinit creates a process to run

HKLM\Software\Microsoft\Windows NT

\CurrentVersion\WinLogon\Shell

By default: Explorer.exe

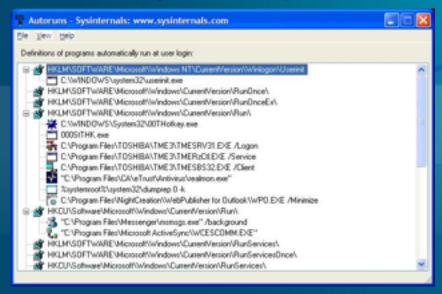
There are other places in the Registry that control programs that start at logon

#### **Processes Started at Logon**

Displays order of processes configured to start at log on time

- Also can use new XP built-in tool called "System Configuration Utility"
  - To run, click on Start->Help, then "Use Tools...", then System Configuration Utility
  - Only shows what's defined to start vs Autoruns which shows all places things CAN be defined to start

#### Autoruns (Sysinternals)



#### Msconfig (in \Windows\pchealth\helpctr\binaries)

📣 System	Configura	tion Utility		×
General	SYSTEM.INE	WINJME BOOT	JNI Services Startup	
Startup	Item	Command	Location	^
Top Top fast qtta dum vdta	RTRAY KCW sk prep 0 -k sk gent	C:\pshiba\y TPWRTRAY C:\Program C:\WINNT\S S:\WINNT\S 'C:\Program C:\Program C:\Program	HKLM'SOFTWARE (Microsoft (Windows) (Current/Version) Run HKLM'SOFTWARE (Microsoft (Windows) (Current/Version) Run	
E man	995	"C:/Program	HKCU\SOFTWARE\Microsoft\Windows\CurrentVersion\Run	
	wall Client Sync Man	C:/PROGRA C:/PROGRA	Common Startup Startup	~
			Enable Al Qisable Al	
			OK Cancel Apply H	elp

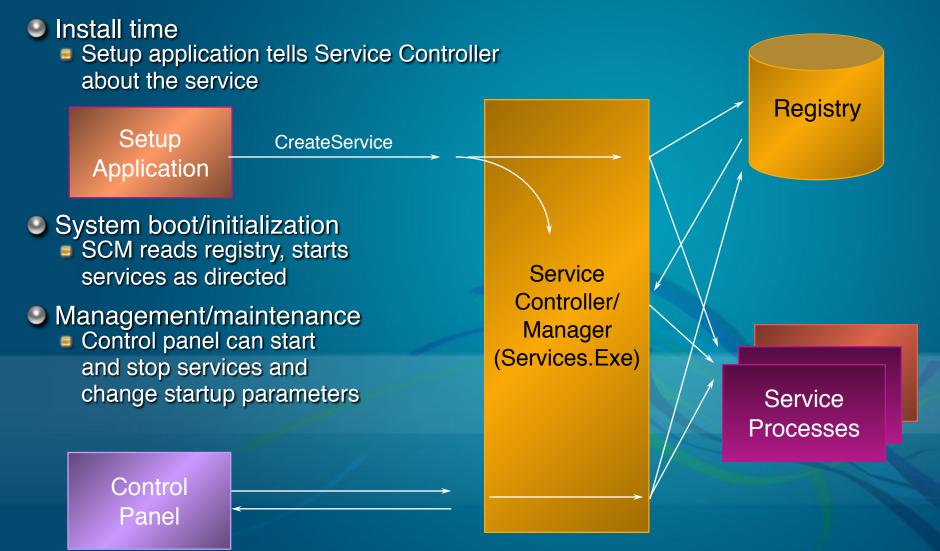
#### Windows Services

#### An overloaded generic term

 A process created and managed by the Service Control Manager (Services.exe)
 E.g. Solitaire can be configured as a service, but is killed shortly after starting

Similar in concept to Unix daemon processes
 Typically configured to start at boot time (if started while logged on, survive logoff)
 Typically do not interact with the desktop
 Note: Prior to Windows 2000 this is one way to start a process on a remote machine (now you can do it with WMI)

## Life Of A Service



#### **Viewing Service Processes**

#### Process Explorer colors Services pink by default

Process Explorer - Sysin	ternals	: ww	w.sysinternals.com	×
Eile Options View Process Find	Help			
🖬 🗈 🖲 🥮 🗳 🕺 🔥 🚸				
Process	PID	CPU	User Name	^
System	4		NT AUTHORITY\SYSTEM	
smss.exe	1008		NT AUTHORITY\SYSTEM	
Csrss.exe	1064		NT AUTHORITY\SYSTEM	
📓 winlogon.exe	1088		NT AUTHORITY\SYSTEM	2
services.exe	1136	01	NT AUTHORITY\SYSTEM	
svchost.exe	1344		NT AUTHORITY\SYSTEM	
svchost.exe	1476		NT AUTHORITY\SYSTEM	-
svchost.exe	1740		NT AUTHORITY/NETWORK SERVICE	
svchost.exe	1768		NT AUTHORITY/LOCAL SERVICE	
spoolsv.exe	204		NT AUTHORITY\SYSTEM	
alg.exe	1632		NT AUTHORITY/LOCAL SERVICE	
nvsvc32.exe	1812		NT AUTHORITY\SYSTEM	
rsvp.exe	3908		NT AUTHORITY\SYSTEM	
svchost.exe	2780		NT AUTHORITY\SYSTEM	
Isass.exe	1148		NT AUTHORITY\SYSTEM	
eabservr.exe	1692		BIGDAVID\david	
SynTPLpr.exe	1752		BIGDAVID\david	Y
svchost.exe pid: 1476			Refresh Rate: 1 second	

#### **Svchost Mechanism**

Windows 2000 introduced generic Svchost.exe

- Groups services into fewer processes
  - Improves system startup time
  - Conserves system virtual memory
- Not user-configurable as to which services go in which processes
- 3<sup>rd</sup> parties cannot add services to Svchost.exe processes

 Windows XP/2003 have more Svchost processes due to two new less privileged accounts for built-in services
 LOCAL SERVICE, NETWORK SERVICE

- Less rights than SYSTEM account
  - Reduces possibility of damage if system compromised

 On XP/2003, four Svchost processes (at least):
 SYSTEM, SYSTEM (2nd instance – for RPC), LOCAL SERVICE, NETWORK SERVICE

### Mapping Services To Service Processes

- Tlist /S (Debugging Tools) or Tasklist /svc (XP/2003) list internal name of services inside service processes
- Process Explorer shows more: external display name and description

age Performance	Threads Security Services Environment	ŧ
Services	registered in this process:	
Service	Display Name	^
AudioSrv	Windows Audio	
BITS	Background Intelligent Tran	sfe
Browser	Computer Browser	
CryptSvc	Cryptographic Services	
Dhcp	DHCP Client	
dmserver	Logical Disk Manager	
ERSvc	Error Reporting Service	~

Manages audio devices for Windows-based programs. If this service is stopped, audio devices and effects will not function properly. If this service is disabled, any services that explicitly depend on it will fail to start.

<u>OK</u>

### System Architecture

- Process Execution Environment
- Kernel Architecture
- Interrupt Handling
- Object Manager
- System Threads
- Process-based code

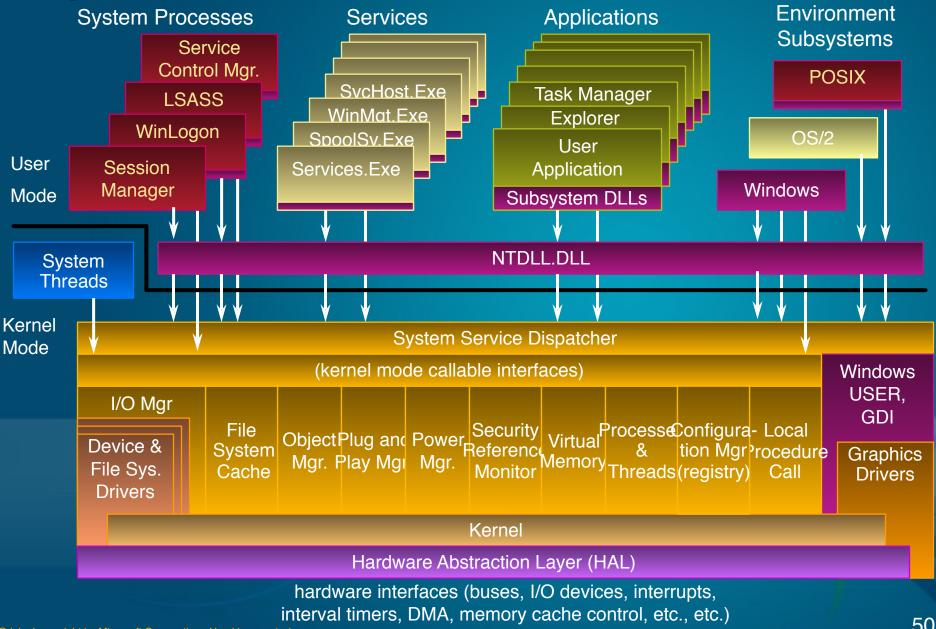
#### Summary

#### Four Contexts For Executing Code

#### Full process and thread context

- User applications
- Windows Services
- Environment subsystem processes
- System startup processes
- Have thread context but no "real" process
  - Threads in "System" process
- Routines called by other threads/processes
  - Subsystem DLLs
  - Executive system services (NtReadFile, etc.)
  - GDI32 and User32 APIs implemented in Win32K.Sys (and graphics drivers)
- No process or thread context ("arbitrary thread context")
  - Interrupt dispatching
  - Device drivers

#### **System Architecture**



Original copyright by Microsoft Corporation. Used by permission

## Outline

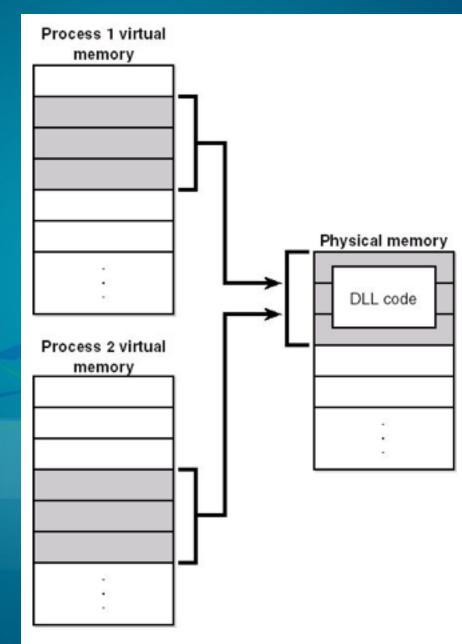
- 1. System Architecture
- 2. Processes and Thread Internals
- 3. Memory Management Internals
- 4. Security Internals

# **Memory Management**

Core Memory Management Services
 Working Set Management
 Unassigned Memory
 Page Files

## **Shared Memory**

- Like most modern OSs, Windows provides a way for processes to share memory
  - High speed IPC (used by LPC, which is used by RPC)
  - Threads share address space, but applications may be divided into multiple processes for stability reasons
- Processes can also create shared memory sections
  - Called page file backed file mapping objects
  - Full Windows security
- It does this automatically for shareable pages
  - E.g., code pages in an .EXE



### Memory Management

Core Memory Management Services
 Working Set Management
 Unassigned Memory
 Page Files

#### Prefetch Mechanism

File activity is traced and used to prefetch data the next time

- First 10 seconds are monitored
  - Pages referenced & directories opened
- Prefetch "trace file" stored in \Window\Prefetch
  - Name of .EXE-<hash of full path>.pf
- Also applies to system boot

  - First 2 minutes of boot process logged
     Stops 30 seconds after the user starts the shell or 60 seconds after all services are started
  - Boot trace file: NTOSBOOT-B00DFAAD.pf

## **Prefetch Mechanism**

When application run again, system automatically

- Reads in directories referenced
- Reads in code and file data
  - Reads are asynchronous
  - But waits for all prefetch to complete
- In addition, every 3 days, system automatically defrags files involved in each application startup
- Bottom line: Reduces disk head seeks
  - This was seen to be the major factor in slow application/system startup

### Memory Management

Core Memory Management Services

- Working Set Management
- Unassigned Memory
- Page Files

# **Managing Physical Memory**

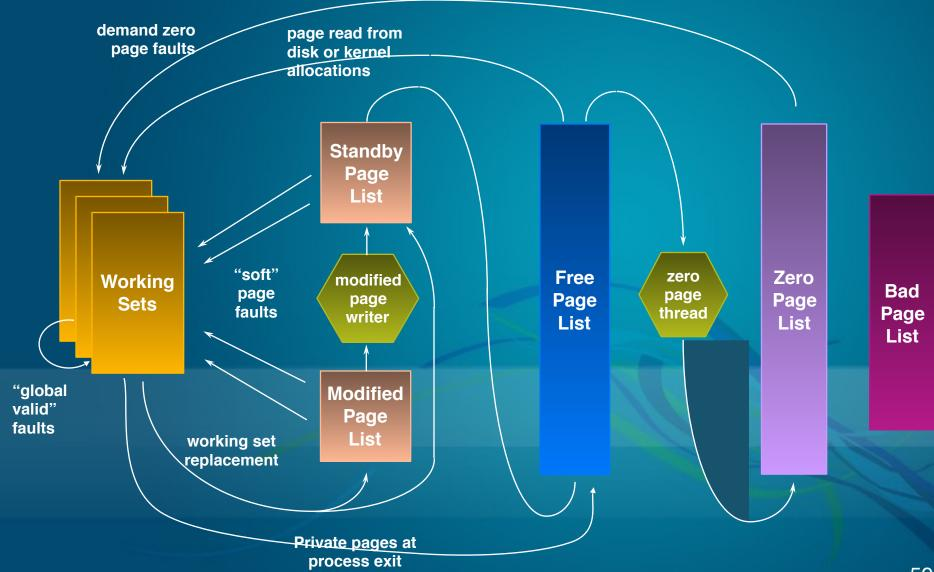
System keeps unassigned physical pages on one of several lists

- Free page list
- Modified page list
- Standby page list
- Zero page list
- Bad page list pages that failed memory test at system startup

Lists are implemented by entries in the "PFN database"

Maintained as FIFO lists or queues

# **Paging Dynamics**

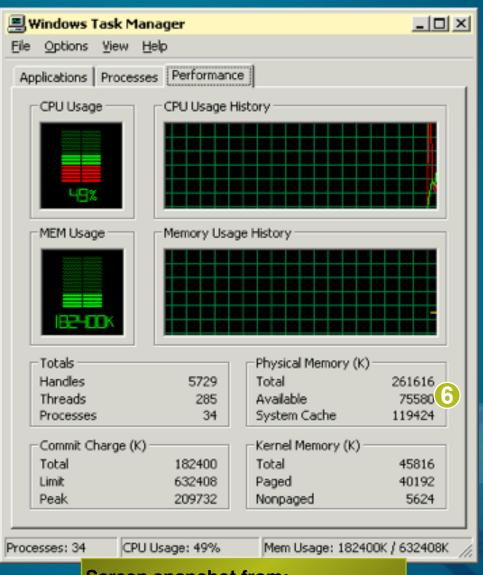


#### 60

#### **Memory Management Information**

Task Manager Performance tab

- "Available" = sum of free, standby, and zero page lists (physical)
- Majority are likely standby pages
- "System Cache" = size of standby list + size of system working set (file cache, paged pool, pageable OS/driver code & data)



## Outline

- 1. System Architecture
- 2. Processes and Thread Internals
- 3. Memory Management Internals
- 4. Security Internals



#### Introduction

- Components
- Logon
- Protecting Objects
- Privileges

# Windows Security Support

- Microsoft's goal was to achieve C2, which requires:
  - Secure Logon: NT provides this by requiring user name and password
  - Discretionary Access Control: fine grained protection over resources by user/group
  - Security Auditing: ability to save a trail of important security events, such as access or attempted access of a resource
  - Object reuse protection: must initialize physical resources that are reused e.g. memory, files

#### Certifications achieved:

- Windows NT 3.5 (workstation and server) with SP3 earned C2 in July 1995
- In March 1999 Windows NT 4 with SP3 earned e3 rating from UK's Information Technology Security (ITSEC) – equivalent to C2
- In November 1999 NT4 with SP6a earned C2 in stand-alone and networked environments

# Windows Security Support

Windows meets two B-level requirements:
 Trusted Path Functionality: way to prevent trojan

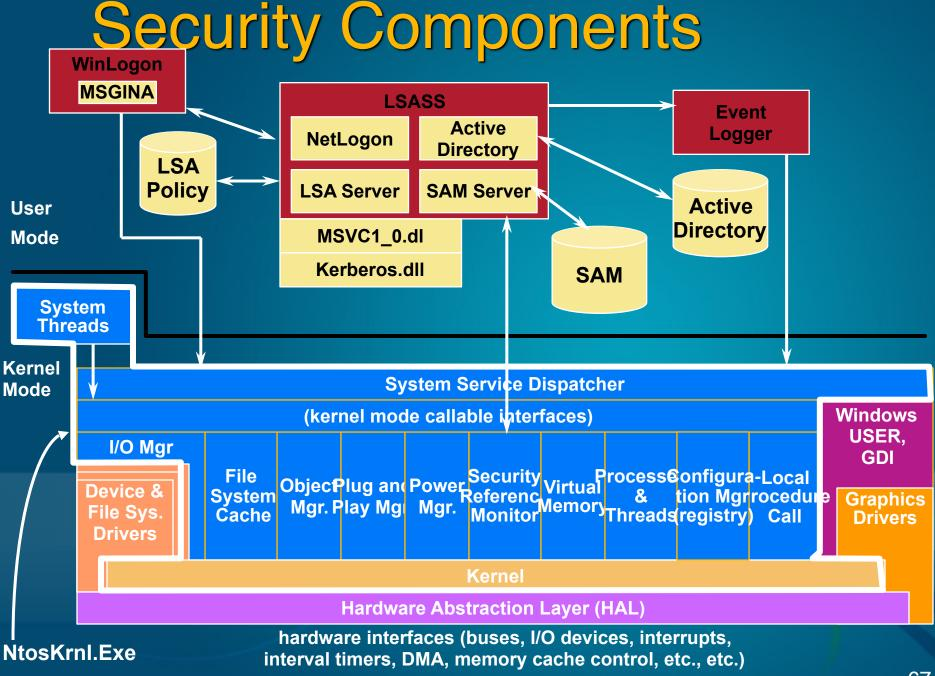
- Irusted Path Functionality: way to prevent trojan horses with "secure attention sequence" (SAS) - Ctrl-Alt-Del
- Trusted Facility Management: ability to assign different roles to different accounts
  - Windows does this through account privileges (TBD later)

# **Common Criteria**

- New standard, called Common Criteria (CC), is the new standard for software and OS ratings
  - Consortium of US, UK, Germany, France, Canada, and the Netherlands in 1996
  - Became ISO standard 15408 in 1999
  - For more information, see <a href="http://www.commoncriteriaportal.org/">http://csrc.nist.gov/cc</a>
- CC is more flexible than TCSEC trust ratings
  - Protection Profile collects security requirements
  - Security Target (ST) are security requirements that can be made by reference to a PP
- Windows 2000 was certified as compliant with the CC Controlled Access Protection Profile (CAPP) in October 2002
  - Windows XP and Server 2003 are undergoing evaluation

# Security

Introduction
 Components
 Logon
 Protecting Objects
 Privileges



Original copyright by Microsoft Corporation. Used by permain.

## **Security Reference Monitor**

- Performs object access checks, manipulates privileges, and generates audit messages
- Group of functions in Ntoskrnl.exe
   Some documented in DDK
   Exposed to user mode by Windows API calls
- Demo: Open Ntoskrnl.exe with Dependency Walker and view functions starting with "Se"

# Demo: Viewing Security Processes

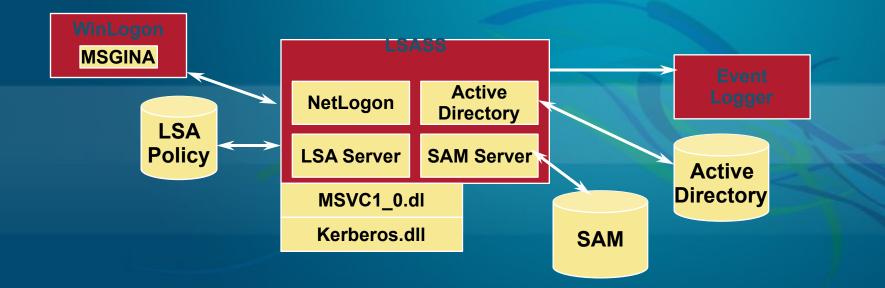
Run Process Explorer
 Collapse Explorer process tree and focus on upper half (system processes)

# **Security Components**

Local Security Authority

User-mode process (\Windows\System32\Lsass.exe) that implements policies (e.g. password, logon), authentication, and sending audit records to the security event log

LSASS policy database: registry key HKLM\SECURITY



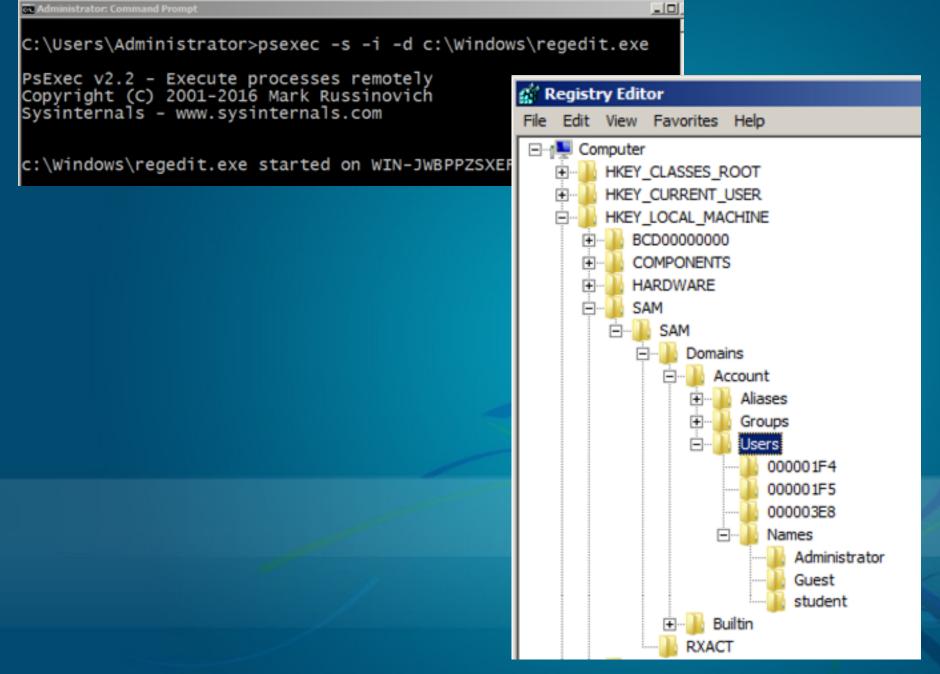
## **Demo: Looking at the SAM**

- Look at HKLM\SAM permissions
  - SAM security allows only the local system account to access it
  - Run Regedit
  - Look at HKLM\SAM nothing there?
  - Check permissions (right click->Permissions)
  - Close Regedit
- Look in HKLM\SAM
  - Running Regedit in the local system account allows you to view the SAM:

psexec -s -i -d c:\windows\regedit.exe

or

- sc create cmdassystem type= own type= interact
   binpath= "cmd /c start cmd /k"
- sc start cmdassystem
- View local usernames under HKLM\SAM\SAM\Domains\Account\Users \Names
- Passwords are under Users key above Names



## **LSASS Components**

### Active Directory

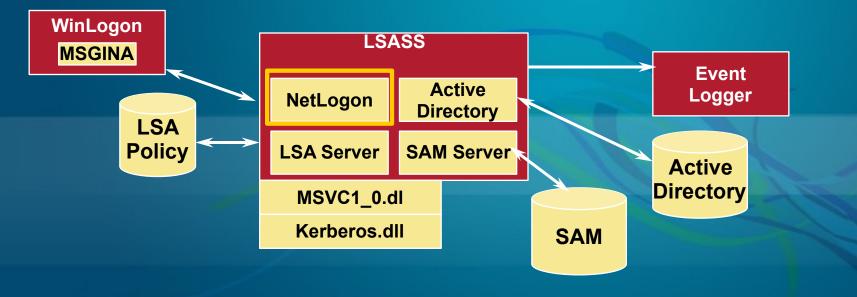
- A directory service that contains a database that stores information about objects in a domain
- A domain is a collection of computers and their associated security groups that are managed as a single entity
- The Active Directory server, implemented as a service, \Windows \System32\Ntdsa.dll, that runs in the Lsass process

#### Authentication packages

- DLLs that run in the context of the Lsass process and that implement Windows authentication policy:
  - LanMan: \Windows\System32\Msv1\_0.dll
  - Kerberos: \Windows\System32\Kerberos.dll
  - Negotiate: uses LanMan or Kerberos, depending on which is most appropriate

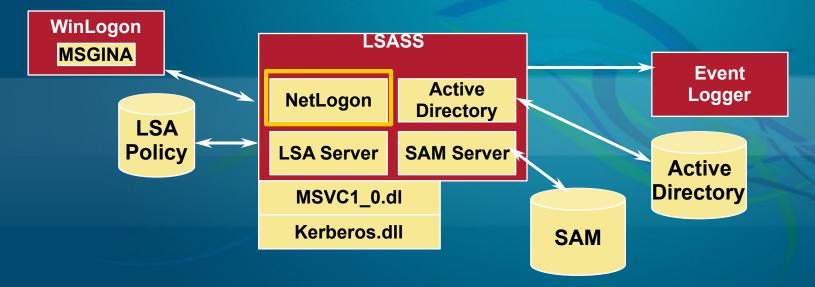
### **LSASS Components**

- Net Logon service (Netlogon)
  - A Windows service (\Windows\System32\Netlogon.dll) that runs inside Lsass and responds to Microsoft LAN Manager 2 Windows NT (pre-Windows 2000) network logon requests
  - Authentication is handled as local logons are, by sending them to Lsass for verification
  - Netlogon also has a locator service built into it for locating domain controllers



# Winlogon

- Logon process (Winlogon)
  - A user-mode process running \Windows\System32\Winlogon.exe that is responsible for responding to the SAS and for managing interactive logon sessions
- Graphical Identification and Authentication (GINA)
  - A user-mode DLL that runs in the Winlogon process and that Winlogon uses to obtain a user's name and password or smart card PIN
    - Default is \Windows\System32\Msgina.dll



# Security

Introduction
 Components
 Logon
 Protecting Objects
 Privileges

### What Makes Logon Secure?

- Before anyone logs on, the visible desktop is Winlogon's
- Winlogon registers CTRL+ALT+DEL, the Secure Attention Sequence (SAS), as a standard hotkey sequence
- SAS takes you to the Winlogon desktop
- No application can deregister it because only the thread that registers a hotkey can deregister it
- When Windows' keyboard input processing code sees SAS it disables keyboard hooks so that no one can intercept it



After getting security identification (account name, password), the GINA sends it to the Local Security Authority Sub System (LSASS)

LSASS calls an authentication package to verify the logon
 If the logon is local or to a legacy domain, MSV1\_0 is the authenticator. User name and password are encrypted and compared against the Security Accounts Manager (SAM) database
 Cached domain logons are also handled by MSV1\_0
 If the logon is to a AD domain the authenticator is Kerberos, which communicates with the AD service on a domain controller

If there is a match, the SIDs of the corresponding user account and its groups are retrieved

Finally, LSASS retrieves account privileges from the Security database or from AD



- LSASS creates a token for your logon session and Winlogon attaches it to the first process of your session
  - Tokens are created with the NtCreateToken API
  - Every process gets a <u>copy of its parent's token</u>
- SIDs and privileges cannot be added to a token
- A logon session is active as long as there is at least one token associated with the session
- 🎱 Lab
  - Run "LogonSessions –p" (from Sysinternals) to view the active logon sessions on your system

# Security

- Introduction
- Components
- Logon
- Protecting Objects
- Privileges

# The Access Validation Algorithm

- Access validation is a security equation that takes three inputs:
  - Desired Access
  - Process Token
    - Or Thread's token if the thread is "impersonating"
  - The object's Security Descriptor, which contains a Discretionary Access Control List (DACL)
- The output is access allowed or access denied

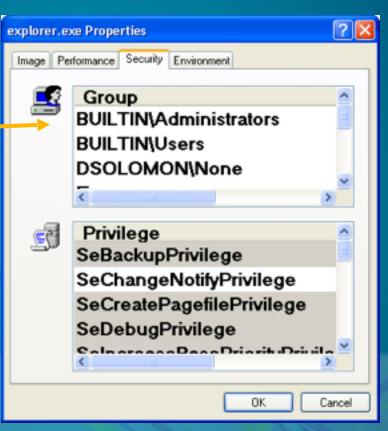


The main components of a token are:
 SID of the user
 SIDs of groups the user account belongs to
 Privileges assigned to the user (described in next section)



# Labs: Viewing Access Tokens

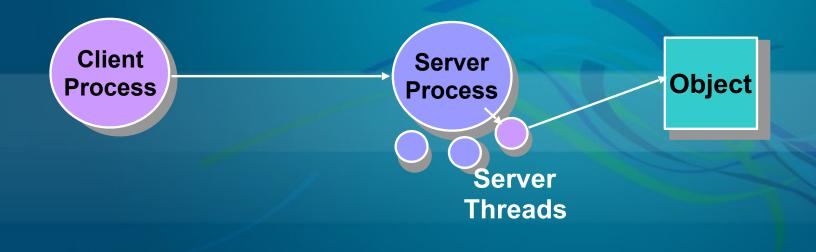
- Process Explorer: double click on a process and go to Security tab
   Examine groups list
- Use RUNAS to create a CMD process running under another account (e.g. your domain account)
  - Examine groups list
- Viewing tokens with the Kernel Debugger
  - Run !process 0 0 to find a process
  - Run !process <PID> 1 to dump the process
  - Get the token address and type !token
     –n <token address>
  - Type dt \_token <token address> to see all fields defined in a token



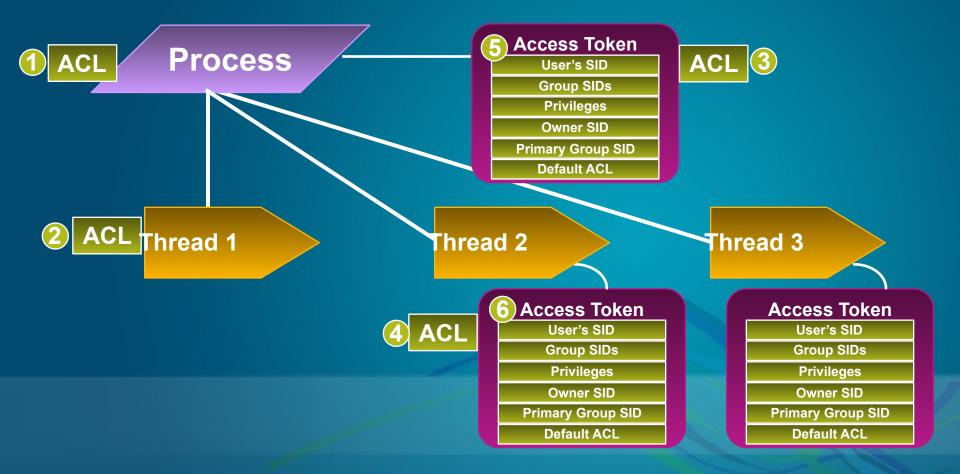
### Impersonation

Lets an application adopt the security profile another user

- Used by server applications
- Impersonation is implemented at the thread level
  - The process token is the "primary token" and is always accessible
  - Each thread can be impersonating a different client
- Can impersonate with a number of client/server networking APIs – named pipes, RPC, DCOM



### **Process And Thread Security Structures**



Thread tokens (where present) completely supersede process token (basis for "security impersonation")

### **SIDs**

- Windows uses Security Identifers (SIDs) to identify security principles:
   Users, Groups of users, Computers, Domains
- SIDs consist of:
  - A revision level e.g. 1
  - An identifier-authority value e.g. 5 (SECURITY\_NT\_AUTHORITY)
  - One or more subauthority values
- Who assigns SIDs?
  - Setup assigns a computer a SID
  - Dcpromo assigns a domain a SID
  - Users and groups on the local machine are assigned SIDs that are rooted with the computer SID, with a Relative Identifier (RID) at the end
    - RIDs start at 1000 (built-in account RIDs are pre-defined)
- Some local users and groups have pre-defined SIDs (eg. World = S-1-1-0)

### **Demo: SIDs**

### Example SIDs

 Domain SID:
 S-1-5-21-34125455-5125555-1251255

 First account:
 S-1-5-21-34125455-5125555-1251255-1000

 Admin account:
 S-1-5-21-34125455-5125555-1251255-500

 System account:
 S-1-5-18

C:\Users\Administrator>whoami	/a11			
USER INFORMATION				
User Name	SID			
win-jwbppzsxefv\administrator	S-1-5-21-1367486129-16	36748403-27	73861146	===== 5-500

### DACLs

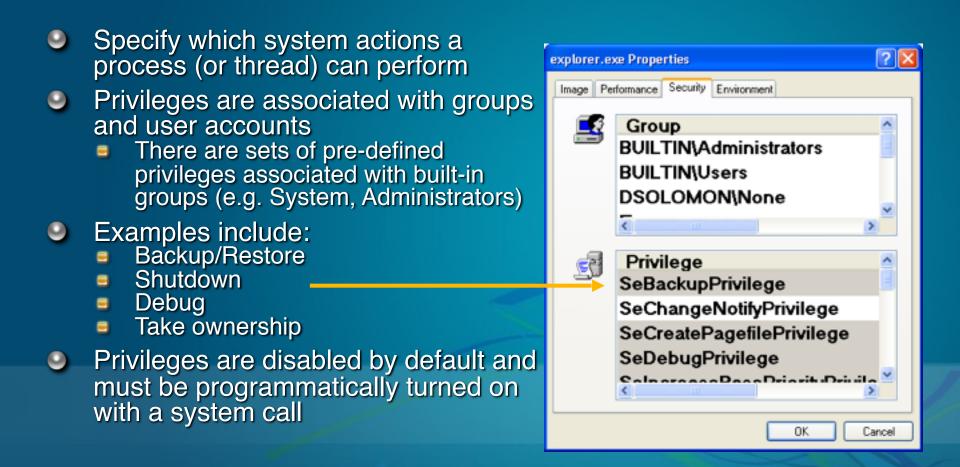
- DACLs consist of zero or more Access Control Entries
  - A security descriptor with no DACL allows all access
  - A security descriptor with an empty (0-entry) DACL denies everybody all access
- An ACE is either "allow" or "deny"



# Security

- Introduction
- Components
- Logon
- Protecting Objects
- Privileges

# Privileges



### **Demo: Privileges**

Run Secpol.msc and examine full list
 Click on Local Policies->User Rights assignment

- Process Explorer: double click on a process, go to security tab, and examine privileges list
- Watch changes to privilege list:
  - 1. Run Process Explorer put in paused mode
  - 2. Open Control Panel applet to change system time
  - 3. Go back to Process Explorer & press F5
  - 4. Examine privilege list in new process that was created
  - Notice in privilege list that system time privilege is enabled

# **Powerful Privileges**

- There are several privileges that gives an account that has them full control of a computer:
  - Debug: can open any process, including System processes to
    - Inject code
    - Modify code
    - Read sensitive data
  - Take Ownership: can access any object on the system
    - Replace system files
    - Change security
  - Restore: can replace any file
  - Load Driver
    - Drivers bypass all security
  - Create Token
    - Can spoof any user (locally)
    - Requires use of undocumented NT API
  - Trusted Computer Base (Act as Part of Operating System)
    - Can create a new logon session with arbitrary SIDs in the token

# **Demo: Powerful Privileges**

- View the use of the backup privilege:
  - Make a directory
  - Create a file in the directory
  - Use the security editor to remove inherited security and give Everyone full access to the file
  - Remove all access to the directory (do not propagate)
  - Start a command-prompt and do a "dir" of the directory
  - Run \Sysint\Solomon\PView and enable the Backup privilege for the command prompt
  - Do another "dir" and note the different behavior
- View the use of the Bypass-Traverse Checking privilege (internally called "Change Notify")
  - From the same command prompt run notepad to open the file (give the full path) in the inaccessible directory
  - Extra credit: disable Bypass-Traverse Checking so that you get access denied trying to open the file (hint: requires use of secol.msc and then RUNAS)